

Project of the Month

· ideas · ideas · ideas · ideas · ideas · ideas



Start a ByAnnie Project of the Month program in your store!

Classes are one of the best ways to inspire customers and bring them back to your store on a regular basis. Innovative shops have handled classes in a wide variety of ways: hosting regularly scheduled in-store in-person events, virtual sew-alongs, even walk-in help sessions as the customer needs.

The first step is to choose a series of projects to guide the classes and ensure your team is ready to support the customer.

Pick and choose from our themed pattern groupings to customize a program to suit you and your customers' needs.

Design a 3-month program, a 6-month program, or a 12-month program. The choice is yours!

All patterns listed are professionally illustrated and formatted with accompanying Add-on Videos™ to help with the more unique or challenging parts of the pattern.

As they make the projects, students will master these skills:

- sewing with Soft and Stable® to make guilted and non-guilted projects
- making zippers of any length and style
- installing zippers
- working with mesh and vinyl
- making boxed bottoms
- making handles and straps
- assembling dimensional projects
- and more!

No time to sew? Get a Trunk Show!

Save time by borrowing a trunk show of models to help promote your program.

Find the Trunk Show Application and more at www.ByAnnie.com/wholesale/

Use the QR Code to get there to



Suggested Class Length

We've included a suggested class length for each project. Note that this assumes that students will come to class with fabrics quilted (where appropriate), cut out, and labeled. If a pattern includes more than one size, students will make just one size in class.

Refer to the WHOLESALE tab on each pattern's product page at ByAnnie.com for more details about class structure and a printable Class Supply List.

Sewing Levels

Most ByAnnie patterns may be made by confident beginners and will be enjoyed by more advanced makers as well.

Patterns listed in each category have been assigned a level from 1 to 5, with 1 being the easiest and 5 being the most involved.

These factors were considered in assigning levels:

- Materials used: Soft and Stable®, mesh, fold-over elastic, vinyl, and so forth
- Zippers: quantity, method of preparation and installation methods
- Quilting and other fabric preparation required
- · Decisions, attention, and time required
- Handles and straps
- Number of pieces
- Dimensionality
- Bindings
- Size

Example of a Level 1 Pattern: This would be an easy project without too many pieces. Generally the project will be assembled while mostly flat.

It would use few (if any) bindings, zippers, and other special materials and would require a minimal investment of time and money.

It would be a great first project for an aspiring ByAnnie bag maker.

Example of a Level 5 Pattern: This would be a more complicated project with multiple pieces and numerous zippers and bindings.

It would have a more complex dimensional shape or be considerably larger than other projects.

We would recommend it to more experienced ByAnnie bag makers.



What's New?

A dozen of our newest patterns for beginning sewists to more advanced makers. Projects range from extra-quick and easy pocket wallets to a full-featured backpack/duffle for carrying rackets and more!

	Pattern Name (SKU)	About	Suggested Class Length (Hours)	Notes
cut it out		SKILL LEVEL 1 — EASIEST*		
	Cut It Out! (PBA308)	Scissors cases in two sizes. Foldover flaps close with magnets.	3	
Drop Zone	Drop Zone (PBA307)	Zippered trays in three sizes. Great visibility and easy access to contents	3	
icases 2.0	iCases 2.0 (PBA218-2)	Stylish clutches in four sizes. Zippered pocket on back. Perfect for electronic devices.	4	
Sew Simple Wallet	Sew Simple Wallet (PBA304)	Wallet with flap and one, two, or three pockets. Fits in a pocket or purse.	1	
		SKILL LEVEL 2 — EASY*		
Changing Station 2.0	Changing Station 2.0 (PBA255-2)	Clutch and fold-up, washable changing mat.	6	
Ditty Bags 2.0	Ditty Bags 2.0 (PBA188-2)	Zippered bags in three sizes. Perfect for toiletries, tech gear, and more.	3	
Hot & Heavy	Hot & Heavy (PBA306)	Spacious zippered bags in two sizes. Use as a purse or to carry an iron.	8	
Payday	Payday (PBA302)	Streamlined wallet/purse in two sizes. Multiple pockets and magnetic closure. Optional carrying strap.	6	
Sidekick	Sidekick (PBA300)	Multi-pocketed saddlebag organizer. Use on mobility devices, chairs, and more!	6	
		SKILL LEVEL 3 — MODERATE*		
Backseat Babysitter 2.0	Backseat Babysitter 2.0 (PBA256-2)	Keep your car companions occupied, organized, and content.	6	
Out to Lunch 2.0	Out to Lunch 2.0 (PBA231-2)	Carry lunch (or daily needs) in these compact yet roomy bags in two sizes.	6	
		SKILL LEVEL 4 — INVOLVED*		
Courtside	Courtside (PBA303)	Backpack/duffle. Holds rackets, gear, and more. Perfect for anyone who travels or has an active lifestyle.	12	

^{*}Skill levels range from 1 (quickest and easiest) to 5 (most involved), based on a mixed criteria considering techniques used, number of pieces, and general intensity of the project.

What's New?



NOTES



NOTES



NOTES



NOTES

NOTES



NOTES



NOTES



NOTEC



<u>NOTES</u>



NOTES



NOTES



NOTES



<u>NOTES</u>

By Annie Basics

Consider these patterns your ByAnnie University! Perfect for anyone who is new to ByAnnie patterns, they teach our basic techniques and best practices. Once students have completed this series of patterns, they'll feel confident to tackle most any ByAnnie pattern!

Each of the ByAnnie Basics patterns comes with an accompanying Add-on Video™ that will walk you through the process from start to finish.

	Pattern Name (SKU)	About	Suggested Class Length (Hours)	Notes
		SKILL LEVEL 1 — EASIEST*		
Petit Four Baskets	BASIC SKILLBUILDERS COL	JRSE		
Piecekeeper	Petit Four Baskets (PBA271)	Sturdy little baskets are perfect for all kinds of small treasures!	3	
Call Me	Piecekeeper (PBA281)	Flat zippered bag carries project pieces and supplies.	3	
	Call Me (PBA288)	Small, lightweight bag carries ID, cash, and phone and is perfect for running errands!	3	
Easy Does It	Easy Does It (PBA285)	Handy dimensional zippered bag stores and carries all the essentials!	3	
Carrying Strop	EXTRA CREDIT			
Rose	Carrying Strap and Pad (PBA296)	An adjustable, detachable carrying strap with a comfy pad — perfect for any bag!	2	
Face Mask	Bosom Buddy (PBA290)	Padded cushion makes wearing a seat belt more comfortable!	3	
Wristles	Face Mask (PBA292)	Quick-to-make mask with side pleats and comfy ties.	1	
Strap Zipper Pulls	Wristlet Strap (PBA301)	Straps in two versions (flat or folded) turn a wallet, clutch or small purse into a wristlet in a snap!	1	
	Zipper Pulls (PBA297)	Fabric zipper pulls are easy to make and can be attached in a variety of ways to provide easy access.	1	

^{*}Skill levels range from 1 (quickest and easiest) to 5 (most involved), based on a mixed criteria considering techniques used, number of pieces, and general intensity of the project.

By Annie Basics



NOTES



NOTES



NOTES



NOTES



NOTES



NOTES



NOTES



NOTES



<u>NOTES</u>

Easy Projects


Whether you've been sewing for years or are just discovering this creative adventure, you will love these twelve easy projects. With a minimum investment of time and money, all are perfect gifts for men, women, and children. Invite a friend to join you in making these fun projects!

	Pattern Name (SKU)	About	Suggested Class Length (Hours)	Notes
		SKILL LEVEL 1 — EASIEST*		
Clam Up	Clam Up (PBA275)	Zippered pouches in five nesting sizes.	3	
DARTY BASS 2.0	Contain Yourself (PBA274)	Storage bins in three sizes. Also includes instructions to make custom-sized bins.	3	
Drop Zone	Ditty Bags 2.0 (PBA188-2)	Zippered bags in three sizes are perfect for toiletries, tech gear, and more.	3	
Glo and Go	Drop Zone (PBA307)	Zippered trays in three sizes. Great visibility and easy access to contents	3	
	Glo and Go (PBA269)	Handy wrap and pouch. Great for makeup, craft supplies, and more.	3	
Cases 2.0	iCases 2.0 (PBA218-2)	Stylish clutches in four sizes. Zippered pocket on back. Perfect for electronic devices.	4	
Meshiris Around	Meshing Around (PBA278)	Cinch-style bags in three sizes may be worn as backpacks. Perfect for the pool or beach!	3	
Packers	Pocket Packers (PBA284)	Packing flats in four styles. Great for travel and organizing supplies for projects.	3	
mint says a	Project Bags 2.0 (PBA206-2)	Sturdy quilted bags in four sizes with seethrough windows.	3	
Sew Simple Wallet	Sew Simple Wallet (PBA304)	Wallet with flap and one, two, or three pockets. Fits in a pocket or purse.	1	
Snapshot		SKILL LEVEL 2 — EASY*		
Night and Day	Snapshot (PBA299)	Versatile foldover bags in two sizes. Zippered tops fold over and close with magnets.	6	
	Night and Day (PBA298)	Stylish reversible tote and zippered purse with multiple compartments. Add flair to outings, day or night.	9	

^{*}Skill levels range from 1 (quickest and easiest) to 5 (most involved), based on a mixed criteria considering techniques used, number of pieces, and general intensity of the project.



NOTES



NOTES



NOTES



NOTES



NOTES



NOTES



NOTES

NOTES



NOTES



NOTES

NOTES







Gift Ildeas

You're sure to find the perfect gift for everyone on your list from this group of a dozen patterns. Choose fabrics to match their aesthetic for a truly custom gift that is sure to be appreciated and loved. These versatile projects are perfect for all ages!

	Pattern Name (SKU)	About	Suggested Class Length (Hours)	Notes
clam Up		SKILL LEVEL 1 — EASIEST*		
Glo and Go	Clam Up (PBA275)	Zippered pouches in five nesting sizes.	3	
- anisance	Glo and Go (PBA269)	Handy wrap and pouch. Great for makeup, craft supplies, and more.	3	
Ribbons Bap	Renaissance Ribbons Bags (PBA266)	Zippered, elegant pouches in two sizes using ribbons.	3	
Ditty Bags 2.0		SKILL LEVEL 2 — EASY*		
Open Wide 2.8	Ditty Bags 2.0 (PBA188-2)	Zippered bags in three sizes are perfect for toiletries, tech gear, and more!	3	
Payday	Open Wide 2.0 (PBA246-2)	Zippered bags in three versatile sizes. Open wide for easy access to contents.	3	
Room With	Payday (PBA302)	Streamlined wallet/purse in two sizes. Multiple pockets and magnetic closure.	6	
Proved Enterorisis 1.4	Room With A View (PBA291)	Zippered lids, vinyl windows, and sturdy construction make storage fun!	6	
	Travel Essentials 2.0 (PBA201-2)	Folding organizer with pockets that may be hung for easy access. Plus, a sleeve for hot tools!	6	
Catch All		SKILL LEVEL 3 — MODERATE*		
Double Zip Gear Bag 2.0	Catch All Caddy 2.0 (PBA225-2)	Sturdy caddy with many easy-to-access pockets and dividers. Great for nursery, sewing, and more!	6	
TH Oriek to That	Double Zip Gear Bag 2.0 (PBA257-2)	Organizers in three versatile sizes are easy to open for quick access and great visibility of contents.	6	
Ultimate Travel Bag 2.0	I'll Drink to That (PBA263)	Adventure-ready drink tote with a removable, protective inner divider.	6	
	Ultimate Travel Bag 2.0 (PBA251-2)	Stylish travel bag that begs to be shown off. Roomy interior with many pockets.	9	

^{*}Skill levels range from 1 (quickest and easiest) to 5 (most involved), based on a mixed criteria considering techniques used, number of pieces, and general intensity of the project.

Gift Ideas



NOTES



NOTES



NOTES



NOTES



NOTES



NOTES



NOTES



NOTES



NOTES

NOTES



NOTES





Purses & Bags

It's fun to have a new purse or bag and even more fun to make one that reflects YOUR personality. Use your favorite fabrics and colors to design a custom one-of-a-kind bag!

	Pattern Name (SKU)	About	Suggested Class Length (Hours)	Notes
Glo and Go		SKILL LEVEL 1 — EASIEST*		
Hot & Heavy	Glo and Go (PBA269)	Handy wrap and pouch. Great for makeup, craft supplies, and more.	3	
A		SKILL LEVEL 2 — EASY*		
Night and Day	Hot & Heavy (PBA306)	Spacious zippered bags in two sizes. Use as a purse or to carry an iron.	8	
Payday	Night and Day (PBA298)	Stylish reversible tote and zippered purse with multiple compartments. Add flair to outings, day or night.	9	
Snapshot	Payday (PBA302)	Streamlined wallet/purse in two sizes. Multiple pockets and magnetic closure. Optional carrying strap.	6	
	Snapshot (PBA299)	Versatile foldover bags in two sizes. Zippered tops fold over and close with magnets.	6	
Back At Ya 2.1		SKILL LEVEL 3 — MODERATE*		
The state of the s	Back At Ya 2.1 (PBA226-2.1)	Adorable backpack-style purse with adjustable straps and plenty of pockets.	6	
over 20	Bowl Me Over 2.0 (PBA249-2)	Classic bowler silhouette with two handle options to choose from. Makes a great small diaper bag.	6	
Got Your Back 2.1	Got Your Back 2.1 (PBA198-2.1)	Sized to carry larger items and perfect for student, busy professionals, or parents on the go.	6	
Out to Lunch 2.0	Out to Lunch 2.0 (PBA231-2)	Carry lunch (or daily needs) in these compact yet roomy bags in two sizes.	6	
Switchback	Switchback (PBA295)	Versatile carrying options and a color-blocked design make a show-stopping satchel.	9	
Courtside		SKILL LEVEL 4 — INVOLVED*		
Out and About	Courtside (PBA303)	Backpack/duffle. Holds rackets, gear, and more. Perfect for anyone who travels or has an active lifestyle.	12	
	Out and About (PBA282)	Feature-rich backpack for children or adults. Compartments zip open for full access to interior.	9	

^{*}Skill levels range from 1 (quickest and easiest) to 5 (most involved), based on a mixed criteria considering techniques used, number of pieces, and general intensity of the project.

Purses & Bags



NOTES



NOTES



NOTES



NOTES



NOTES



NOTES



NOTES



NOTES



NOTES



The same of the sa

<u>NOTES</u>



NOTES



Sew Fun!

Twelve fun projects to organize your life! They are perfect for the sewing room or crafts room, but all can be used to organize other rooms of the house as well.

	Pattern Name (SKU)	About	Suggested Class Length (Hours)	Notes
Cut It Out		SKILL LEVEL 1 — EASIEST*		
Project Bags 2.9	Cut lt Out! (PBA308)	Scissors cases in two sizes. Foldover flaps close with magnets.	3	
Not & Heavy	Project Bags 2.0 (PBA206-2)	Sturdy quilted bags in four sizes with see-through windows.	3	
A		SKILL LEVEL 2 — EASY*		
Room With A View	Hot & Heavy (PBA306)	Spacious zippered bags in two sizes. Use as a purse or to carry an iron.	8	
Bunning	Room With A View (PBA291)	Zippered lids, vinyl windows, and sturdy construction make storage fun!	6	
Yake A ca	Running With Scissors (PBA272)	Compact zippered tool case has plenty of snug pockets to keep notions secure. Companion to the Take A Stand pattern.	6	
	Take A Stand (PBA273)	Stand-up tote in two sizes carry a small iron, thread cones, baby essentials, games, and more. Companion to the Running With Scissors pattern.	6	
Control		SKILL LEVEL 3 — MODERATE*		
	In Control (PBA283)	Our smallest caddy. Perfect for next to the sewing machine, on a coffee table, or deak.	6	
Catch All Caddy 2.0	Catch All Caddy 2.0 (PBA225-2)	Sturdy caddy with many easy-to-access pockets and dividers. Great for nursery, sewing, and more!	6	
Under Colo	Under Cover (PBA289)	Sewing machine covers in three sizes that may be easily customized.	6	
Tools on Trade	Tools of the Trade (PBA294)	Portfolio-style organizers in two sizes. Great for carrying oversized items and supplies.	9	
A place for		SKILL LEVEL 4 — INVOLVED*		
Ruler Wrap	A Place for Everything 2.0 (PBA207-2)	Spacious organizer with multiple pockets to store and carry tools and supplies.	9	
	Ruler Wrap (PBA270)	Organizers in two sizes hold rulers, mats, and more. Hang on a door or fold for carrying. NOTE: This is a large project so plan classroom space accordingly.	9	

^{*}Skill levels range from 1 (quickest and easiest) to 5 (most involved), based on a mixed criteria considering techniques used, number of pieces, and general intensity of the project.

jew Fun!



NOTES



NOTES



NOTES



NOTES



NOTES



NOTES



NOTES



NOTES



NOTES



NOTES



NOTES



Travel Handmade

Whether you're traveling across town or around the world, these projects will help you travel in comfort and style! Suitable for men, women, boys and girls, these projects will appeal to all levels of sewist. Great for gifts!

	Pattern Name (SKU)	About	Suggested Class Length (Hours)	Notes
Clam Up		SKILL LEVEL 1 — EASIEST*		
Glo and Go	Clam Up (PBA275)	Zippered pouches in five nesting sizes.	3	
Pocket	Glo and Go (PBA269)	Handy wrap and pouch. Great for makeup, craft supplies, and more.	3	
packers	Pocket Packers (PBA284)	Packing flats in four styles. Great for travel or organizing supplies for projects.	3	
Pack it in 2.0		SKILL LEVEL 2 — EASY*		
	Pack lt In 2.0 (PBA253-2)	Packing cubes with mesh lids. Three convenient sizes. Organize drawers and suitcases with ease.	3	
	Travel Essentials 2.0 (PBA201-2)	Folding organizer with pockets that may be hung for easy access. Plus, a sleeve for hot tools!	6	
Double Zip Gear Bag 2 n		SKILL LEVEL 3 — MODERATE*		
est Out of	Double Zip Gear Bag 2.0 (PBA257-2)	Organizers in three versatile sizes are easy to open for quick access and great visibility of contents.	6	
Round Trip	Get Out of Town 2.1 (PBA227-2.1)	Our smallest duffle bag. Perfect for weekends and quick getaways.	6	
Duffle	Round Trip Duffle (PBA267)	Spacious travel bag with plenty of pockets and a trolley sleeve.	6	
Travel Duffle	Travel Duffle Bag 2.1 (PBA203-2.1)	Our largest duffle bag. Functional and stylish with multiple pockets and a trolley sleeve.	6	
Travel Bag 2.0	Ultimate Travel Bag 2.0 (PBA251-2)	Stylish travel bag that begs to be shown off. Roomy interior with many pockets.	9	
Courtside		SKILL LEVEL 4 — INVOLVED*		
Divide	Courtside (PBA303)	Backpack/duffle. Holds rackets, gear, and more. Perfect for anyone who travels or has an active lifestyle.	12	
& Conquer		SKILL LEVEL 5 — MOST INVOLVED*		
	Divide & Conquer (PBA276)	Suitcase-style bags in two sizes with see-through zippered compartments and multiple pockets.	9	

^{*}Skill levels range from 1 (quickest and easiest) to 5 (most involved), based on a mixed criteria considering techniques used, number of pieces, and general intensity of the project.

Travel Handmade



NOTES



NOTES



NOTES




NOTES



NOTES



NOTES



NOTES

NOTES



NOTES



NOTES



NOTES



NOTES



Back To School

A dozen handy projects for students or busy professionals and makers of all ages!

	Pattern Name (SKU)	About	Suggested Class Length (Hours)	Notes
Flipping Out		SKILL LEVEL 1 — EASIEST*		
ICases 2.0	Flipping Out (PBA287)	Fun zippered bags in two sizes with great gifting potential.	3	
	iCases 2.0 (PBA218-2)	Stylish clutches in four sizes. Zippered pocket on back. Perfect for electronic devices.	4	
It's A Cinch	It's A Cinch (PBA286)	Mesh cinch sacks in three sizes make laundry a breeze. Great for college students!	3	
Meshing Around	Meshing Around (PBA278)	Cinch-style sacks in three sizes that may be worn as backpacks.	3	
		SKILL LEVEL 2 — EASY*		
Ditty Bags 2.8	Ditty Bags 2.0 (PBA188-2)	Zippered bags in three sizes are perfect for toiletries, tech gear, and more!	3	
Grab Some Grub 2.0	Grab Some Grub 2.0 (PBA235-2)	Lunch bags in two sizes make mealtime extra fun.	6	
13.5		SKILL LEVEL 3 — MODERATE*		
Back M Va 2.1	Back At Ya 2.1 (PBA226-2.1)	An adorable backpack-style purse with adjustable straps and plenty of pockets.	6	
Out to	Got Your Back 2.1 (PBA198-2.1)	Sized to hold a binder and books and perfect for student, busy professionals, or parents on the go.	6	
Tools on Trade	Out to Lunch 2.0 (PBA231-2)	Carry lunch (or daily needs) in these compact yet roomy bags in two sizes.	6	
	Tools of the Trade (PBA294)	Portfolio-style organizers in two sizes. Great for carrying oversized items and supplies.	9	
Courtside		SKILL LEVEL 4 — INVOLVED*		
Out and About	Courtside (PBA303)	Backpack/duffle. Holds rackets, gear, and more. Perfect for anyone who travels or has an active lifestyle.	12	
	Out and About (PBA282)	Feature-rich backpack for children or adults. Compartments zip open for full access to interior.	9	
The second secon				

^{*}Skill levels range from 1 (quickest and easiest) to 5 (most involved), based on a mixed criteria considering techniques used, number of pieces, and general intensity of the project.

Back To School




NOTES



NOTES



NOTES



NOTES



NOTES



NOTES



NOTES

NOTES



NOTES



NOTES





NOTES



Baby, Oh Baby!

A dozen ideas for projects to make for little ones — as well as for new parents and grandparents. Even if you don't have little ones in your life, remember that any of the projects can be adapted for use by kids of all ages — usually just by varying the fabrics.

	Pattern Name (SKU)	About	Suggested Class Length (Hours)	Notes
Open Wide 2.0		SKILL LEVEL 2 — EASY*		
Changing Station 2.0	Open Wide 2.0 (PBA246-2)	Zippered bags in three versatile sizes. Open wide for easy access to contents.	3	
Hot a Heavy	Changing Station 2.0 (PBA255-2)	Clutch and fold-up, washable changing mat.	6	
Room Wisk	Hot & Heavy (PBA306)	Spacious zippered bags in two sizes. Use as a purse or to carry an iron.	8	
A View	Room With A View (PBA291)	Zippered lids, vinyl windows, and sturdy construction make storage fun!	6	
Bowd Me Over 2.0		SKILL LEVEL 3 — MODERATE*		
Backseat Babysitter	Bowl Me Over 2.0 (PBA249-2)	Classic bowler silhouette with two handle options to choose from. Makes a great small diaper bag.	6	
In Control	Backseat Babysitter 2.0 (PBA256-2)	Keep your car companions occupied, organized, and content.	6	
Double Zip Gear Range	In Control (PBA283)	Our smallest caddy. A great electronics and supplies wrangler.	6	
Catch All	Double Zip Gear Bag 2.0 (PBA257-2)	Organizers in three versatile sizes are easy to open for quick access and great visibility of contents.	6	
Caddy 2.0 Get Out of	Catch All Caddy 2.0 (PBA225-2)	Sturdy caddy with many easy-to-access pockets and dividers. Great for nursery, sewing, and more!	6	
Ultimate Travel Bag 2.5	Get Out of Town 2.1 (PBA227-2.1)	Our smallest duffle bag. Perfect for weekends and quick getaways.	6	
	Ultimate Travel Bag 2.0 (PBA251-2)	Stylish travel bag that begs to be shown off. Roomy interior with many pockets.	9	
& Conquer		SKILL LEVEL 5 — MOST INVOLVED*		
	Divide & Conquer (PBA276)	Suitcase-style bags in two sizes with see- through zippered compartments and multiple pockets.	9	

^{*}Skill levels range from 1 (quickest and easiest) to 5 (most involved), based on a mixed criteria considering techniques used, number of pieces, and general intensity of the project.

Baby, Oh Baby!



NOTES



NOTES



NOTES



NOTES



NOTES



NOTES



NOTES


NOTES



NOTES



NOTES



NOTES



NOTES




Home Made

Ten projects to decorate and organize the home. Designed for every room in the house, from the bedroom to the crafts room to the kitchen!

	Pattern Name (SKU)	About	Suggested Class Length (Hours)	Notes
Contain		SKILL LEVEL 1 — EASIEST*		
Cut It Out!	Contain Yourself (PBA274)	Storage bins in three sizes. Also includes instructions to make custom-sized bins.	3	
Drop Zone	Cut It Out! (PBA308)	Scissors cases in two sizes. Foldover flaps close with magnets.	3	
Handle It	Drop Zone (PBA307)	Zippered trays in three sizes. Great visibility and easy access to contents	3	
Hang In	Handle It (PBA280)	Hanging organizer in two styles. Save precious minutes on your way out the door!	3	
There Roll With It	Hang In There (PBA279)	Bedside or over-the-armrest organizer in two sizes. Features multiple fabric and mesh pockets.	3	
		SKILL LEVEL 2 — EASY*		
Room With A View	Roll With It (PBA277)	Wraps in two sizes to store exercise mats or beach towels; great for vacation or gym.	4	
Sidekick	Room With A View (PBA291)	Zippered lids, vinyl windows, and sturdy construction make storage fun!	6	
	Sidekick (PBA300)	Multi-pocketed saddlebag organizer. Use on mobility devices, chairs, and more!	6	
In Control		SKILL LEVEL 3 — MODERATE*		
Catch All Caddy 2.0	In Control (PBA283)	Our smallest caddy. A great electronics and supplies wrangler.	6	
In the Mix	Catch All Caddy 2.0 (PBA225-2)	Sturdy caddy with many easy-to-access pockets and dividers. Great for nursery, sewing, and more!	6	
Under Cover	In the Mix (PBA293)	Keep your mixer dust-free when you choose from three sizes of covers.	6	
	Under Cover (PBA289)	Sewing machine covers in three sizes that may be easily customized.	6	

^{*}Skill levels range from 1 (quickest and easiest) to 5 (most involved), based on a mixed criteria considering techniques used, number of pieces, and general intensity of the project.





NOTES



NOTES



NOTES



NOTES



NOTES



NOTES



NOTES



NOTES



NOTES



NOTES



NOTES



ByAnnie COLOR CARD

This color card represents the full spectrum of colors available to you for our Handbag Zippers, Lightweight Mesh Fabric, and Fold-Over Elastic. Note: Printed colors are an approximation of real colors.



ByAnnie Fold-Over Elastic

We offer 14 brilliant colors of foldover elastic that perfectly match our lightweight mesh fabric and handbag zippers with corresponding names.

Colors of fold-over elastic are indicated with a (¤) symbol.



ByAnnie Lightweight Mesh Fabric

We offer 14 stunning colors of lightweight mesh fabric that perfectly match our fold-over elastic and handbag zippers of the same names.

Colors of lightweight mesh fabric are indicated with a ($^{\mbox{\scriptsize m}}$) symbol.



ByAnnie Handbag Zippers

We offer 48 vibrant zipper colors in 24" single-slide and 30"double-slide.

Our Zippers by the Yard and 40" double-slide zippers are limited to 32 of those colors and are indicated below with a (*) symbol.

Our zippers are high-quality #4.5 YKK zippers with a wide zipper tape for easier installation.









