

## Start a ByAnnie Project of the Month program in your store!

Classes are one of the best ways to inspire customers and bring them back to your store on a regular basis. Innovative shops have handled classes in a wide variety of ways: hosting regularly scheduled in-store in-person events, virtual sew-alongs, even walk-in help sessions as the customer needs.

The first step is to choose a series of projects to guide the classes and ensure your team is ready to support the customer.

Pick and choose from our themed pattern groupings to customize a program to suit you and your customers' needs.

Design a 3-month program, a 6-month program, or a 12-month program. The choice is yours!

All patterns listed are professionally illustrated and formatted with accompanying Add-on Videos™ to help with the more unique or challenging parts of the pattern.

As they make the projects, students will master these skills:

- sewing with Soft and Stable® to make guilted and non-guilted projects
- making zippers of any length and style
- installing zippers
- working with mesh and vinyl
- making boxed bottoms
- making handles and straps
- assembling dimensional projects
- and more!



#### No time to sew? Get a Trunk Show!

Save time by borrowing a trunk show of models to help promote your program.

Find the Trunk Show Application and more at <a href="https://www.ByAnnie.com/wholesale/">www.ByAnnie.com/wholesale/</a>





#### **ByAnnie's Project of the Month Ideas**

#### **Suggested Class Length**

We've included a suggested class length for each project. Note that this assumes that students will come to class with fabrics quilted (where appropriate), cut out, and labeled. If a pattern includes more than one size, students will make just one size in class.

Refer to the WHOLESALE tab on each pattern's product page at ByAnnie.com for more details about class structure and a printable Class Supply List.

#### Sewing Levels -

Most ByAnnie patterns may be made by confident beginners and will be enjoyed by more advanced makers as well.

Patterns listed in each category have been assigned a level from 1 to 5, with 1 being the easiest and 5 being the most involved.

These factors were considered in assigning levels:

- Materials used: Soft and Stable<sup>®</sup>, mesh, fold-over elastic, vinyl, and so forth
- Zippers: quantity, method of preparation and installation methods
- Quilting and other fabric preparation required
- Decisions, attention, and time required
- Handles and straps
- Number of pieces
- Dimensionality
- Bindings
  Size
- Bulk

**Example of a Level 1 Pattern:** This would be an easy project without too many pieces. Generally the project will be assembled while mostly flat.

It would use few (if any) bindings, zippers, and other special materials and would require a minimal investment of time and money.

It would be a great first project for an aspiring ByAnnie bag maker.

**Example of a Level 5 Pattern:** This would be a more complicated project with multiple pieces and numerous zippers and bindings.

It would have a more complex dimensional shape or be considerably larger than other projects.

We would recommend it to more experienced ByAnnie bag makers.



## What's New?

A baker's dozen of our newest patterns for beginning sewists to more advanced makers. Projects range from extra-quick and easy wallets to a full-featured backpack/duffle for carrying rackets and more!

	Pattern Name (SKU)	About	Suggested Class Length (Hours)	Notes
Sew Simple Wallet		SKILL LEVEL 1 — EASIEST*		
	Sew Simple Wallet (PBA304)	Wallet with flap and one, two, or three pockets. Fits in a pocket or purse.	1	
Cut It Out!	Cut lt Out! (PBA308)	Scissors cases in two sizes. Foldover flaps close with magnets.	3	
Drop Zone	Drop Zone (PBA307)	Zippered trays in three sizes. Great visibility and easy access to contents	3	
iCases 2.0	iCases 2.0 (PBA218-2)	Stylish clutches in four sizes. Zippered pocket on back. Perfect for electronic devices.	4	
		SKILL LEVEL 2 — EASY*		
Ditty Bags 2.0	Ditty Bags 2.0 (PBA188-2)	Zippered bags in three sizes. Perfect for toiletries, tech gear, and more.	3	
Hot & Heavy	Hot & Heavy (PBA306)	Spacious zippered bags in two sizes. Use as a purse or to carry an iron.	8	
On the Go 2.0	On the Go 2.0 (PBA190-2)	Small but mighty! Multiple pockets. Adjustable strap. Perfect for travel or daily errands.	6	
Payday	Payday (PBA302)	Streamlined wallet/purse. Two sizes. Multiple pockets. Magnetic closure. Optional carrying strap.	6	
Side Hustle	Side Hustle (PBA309)	Sling bags in two sizes. Large zippered compartment. Two easy-to-access zippered pockets. Two styles of strap.	6	
Zip It Up 2.0	Zip lt Up 2.0 (PBA252-2)	Streamlined zippered cases. Multiple zippered pockets inside and out. Opens flat for easy access.	8	
		SKILL LEVEL 3 — MODERATE*		
Out to Lunch 2.0	Out to Lunch 2.0 (PBA231-2)	Carry lunch (or daily needs) in these compact yet roomy bags in two sizes.	6	
Two Big Totes	Two Big Totes (PBA310)	Simple-to-make totes in two spacious sizes. Multiple pockets. Zippered closure opens to fall flat against sides.	8	
		SKILL LEVEL 4 — INVOLVED*		
Courtside	Courtside (PBA303)	Backpack/duffle. Holds rackets, gear, and more. Perfect for anyone who travels or has an active lifestyle.	12	
	*Skill levels range from 1	(quickest and easiest) to 5 (most involved) hase	d on a mived o	ritoria

\*Skill levels range from 1 (quickest and easiest) to 5 (most involved), based on a mixed criteria considering techniques used, number of pieces, and general intensity of the project.

## What's New?



**NOTES** 



**NOTES** 

**NOTES** 

**NOTES** 






Padded and Secure Course of the Course of th

Ditty Bags 2.0

| Walking transport of the state of the s













**NOTES** 



Out to Lunch 2.0

Safe Conviction of Control of Control



Courtsice
Cory on the Cory of the Cory of

**NOTES** 

**NOTES** 

**NOTES** 

Project of the Month Ideas Fall 2024 | © ByAnnie.com LLC 2024 | All rights reserved | 101424AU

# By Annie Basics

Consider these patterns your ByAnnie University! Perfect for anyone who is new to ByAnnie patterns, they teach our basic techniques and best practices. Once students have completed this series of patterns, they'll feel confident to tackle most any ByAnnie pattern!

Each of the ByAnnie Basics patterns comes with an accompanying Add-on Video™ that will walk you through the process from start to finish.

	Pattern Name (SKU)	About	Suggested Class Length (Hours)	Notes
		SKILL LEVEL 1 — EASIEST*		
Petit Four Baskets	BASIC SKILLBUILDERS COU	IRSE		
Piecekeeper	Petit Four Baskets (PBA271)	Sturdy little baskets are perfect for all kinds of small treasures!	3	
Call Me	Piecekeeper (PBA281)	Flat zippered bag carries project pieces and supplies.	3	
	Call Me (PBA288)	Small, lightweight bag carries ID, cash, and phone and is perfect for running errands!	3	
The state of the s	Easy Does It (PBA285)	Handy dimensional zippered bag stores and carries all the essentials!	3	
Carrying Strap	EXTRA CREDIT			
Bosom	Carrying Strap and Pad (PBA296)	An adjustable, detachable carrying strap with a comfy pad — perfect for any bag!	2	
Buddy Face Mask	Bosom Buddy (PBA290)	Padded cushion makes wearing a seat belt more comfortable!	3	
Wristlet	Face Mask (PBA292)	Quick-to-make mask with side pleats and comfy ties.	1	
zipper Pulls	Wristlet Strap (PBA301)	Straps in two versions (flat or folded) turn a wallet, clutch or small purse into a wristlet in a snap!	1	
	Zipper Pulls (PBA297)	Fabric zipper pulls are easy to make and can be attached in a variety of ways to provide easy access.	1	
Sandiform				

<sup>\*</sup>Skill levels range from 1 (quickest and easiest) to 5 (most involved), based on a mixed criteria considering techniques used, number of pieces, and general intensity of the project.

#### **ByAnnie's Project of the Month Ideas**

# By Annie Basics

**NOTES** 





**NOTES** 





**Face Mask** 

**NOTES** 

**NOTES** 



**NOTES** 





**NOTES** 

**NOTES** 

**NOTES** 



Project of the Month Ideas Fall 2024 | © ByAnnie.com LLC 2024 | All rights reserved | 101424AU

Whether you've been sewing for years or are just discovering this creative adventure, you will love these twelve easy projects. With a minimum investment of time and money, all are perfect gifts for men, women, and children. Invite a friend to join you in making these fun projects!


	Pattern Name (SKU)	About	Suggested Class Length (Hours)	Notes
		SKILL LEVEL 1 — EASIEST*		
Contain Yourself	Clam Up (PBA275)	Zippered pouches in five nesting sizes.	3	
oity Bags 2.0	Contain Yourself (PBA274)	Storage bins in three sizes. Also includes instructions to make custom-sized bins.	3	
Drop Zone	Ditty Bags 2.0 (PBA188-2)	Zippered bags in three sizes are perfect for toiletries, tech gear, and more.	3	
Glo and Go	Drop Zone (PBA307)	Zippered trays in three sizes. Great visibility and easy access to contents	3	
GIO	Glo and Go (PBA269)	Handy wrap and pouch. Great for makeup, craft supplies, and more.	3	
icases 2.0	iCases 2.0 (PBA218-2)	Stylish clutches in four sizes. Zippered pocket on back. Perfect for electronic devices.	4	
Meshing Around Pocket	Meshing Around (PBA278)	Cinch-style bags in three sizes may be worn as backpacks. Perfect for the pool or beach!	3	
Packers	Pocket Packers (PBA284)	Packing flats in four styles. Great for travel and organizing supplies for projects.	3	
Project Bags 2.0	Project Bags 2.0 (PBA206-2)	Sturdy quilted bags in four sizes with seethrough windows.	3	
Sew Simple Wallet	Sew Simple Wallet (PBA304)	Wallet with flap and one, two, or three pockets. Fits in a pocket or purse.	1	
Snapshot		SKILL LEVEL 2 — EASY*		
Night and Day	Snapshot (PBA299)	Versatile foldover bags in two sizes. Zippered tops fold over and close with magnets.	6	
	Night and Day (PBA298)	Stylish reversible tote and zippered purse with multiple compartments. Add flair to outings, day or night.	9	
Sum me person				

<sup>\*</sup>Skill levels range from 1 (quickest and easiest) to 5 (most involved), based on a mixed criteria considering techniques used, number of pieces, and general intensity of the project.

### **ByAnnie's Project of the Month Ideas**

**NOTES** 





**NOTES** 



**NOTES** 

**NOTES** 

**NOTES** 



**NOTES** 

**NOTES** 



Meshing

**Around** 



**NOTES** 





**NOTES** 





**NOTES** 



# Gift Ildeas

You're sure to find the perfect gift for everyone on your list from this group of a dozen patterns. Choose fabrics to match their aesthetic for a truly custom gift that is sure to be appreciated and loved. These versatile projects are perfect for all ages!

	Pattern Name (SKU)	About	Suggested Class Length (Hours)	Notes
Clam Up		SKILL LEVEL 1 — EASIEST*		
Glo and Go	Clam Up (PBA275)	Zippered pouches in five nesting sizes.	3	
988520	Glo and Go (PBA269)	Handy wrap and pouch. Great for makeup, craft supplies, and more.	3	
Ditty Bog		SKILL LEVEL 2 — EASY*		
Open Wide 2.0	Ditty Bags 2.0 (PBA188-2)	Zippered bags in three sizes are perfect for toiletries, tech gear, and more!	3	
Payday	Open Wide 2.0 (PBA246-2)	Zippered bags in three versatile sizes. Open wide for easy access to contents.	3	
Room With A View	Payday (PBA302)	Streamlined wallet/purse. Two sizes. Multiple pockets. Magnetic closure. Optional carrying strap.	6	
Travel (seentials 2.0	Room With A View (PBA291)	Zippered lids, vinyl windows, and sturdy construction make storage fun!	6	
Zip It Up 2.0	Travel Essentials 2.0 (PBA201-2)	Folding organizer with pockets that may be hung for easy access. Plus, a sleeve for hot tools!	6	
	Zip lt Up 2.0 (PBA252-2)	Streamlined zippered cases. Multiple zippered pockets inside and out. Opens flat for easy access.	8	
Catch All		SKILL LEVEL 3 — MODERATE*		
Double Zip Gear Bag 2.0	Catch All Caddy 2.0 (PBA225-2)	Sturdy caddy with many easy-to-access pockets and dividers. Great for nursery, sewing, and more!	6	
ril Drink to That	Double Zip Gear Bag 2.0 (PBA257-2)	Organizers in three versatile sizes are easy to open for quick access and great visibility of contents.	6	
Ultimate Travel Bag 2.0	l'll Drink to That (PBA263)	Adventure-ready drink tote with a removable, protective inner divider.	6	
The state of the s	Ultimate Travel Bag 2.0 (PBA251-2)	Stylish travel bag that begs to be shown off. Roomy interior with many pockets.	9	

<sup>\*</sup>Skill levels range from 1 (quickest and easiest) to 5 (most involved), based on a mixed criteria considering techniques used, number of pieces, and general intensity of the project.

10

# Gift Ideas

**NOTES** 

**NOTES** 



Open Wide 2.0

**Travel Essentials 2.0** 

**Double Zip** Gear Bag 2.0 **Glo and Go** 

**NOTES** 





**NOTES** 

**NOTES** 

**NOTES** 







**NOTES** 

**Catch All** 

Caddy 2.0

**NOTES** 

**NOTES** 

**Ultimate** Travel Bag 2.0

**NOTES** 





# Purses & Bags

It's fun to have a new purse or bag and even more fun to make one that reflects YOUR personality. Use your favorite fabrics and colors to design a custom one-of-a-kind bag!

	Pattern Name (SKU)	About	Suggested Class Length (Hours)	Notes
Snapshot		SKILL LEVEL 1 — EASIEST*		
Hot & Heavy	Snapshot (PBA299)	Versatile foldover bags in two sizes. Zippered tops fold over and close with magnets.	6	
A		SKILL LEVEL 2 — EASY*		
Night and Day	Hot & Heavy (PBA306)	Spacious zippered bags in two sizes. Use as a purse or to carry an iron.	8	
On the Go 2.0	Night and Day (PBA298)	Stylish reversible tote and zippered purse with multiple compartments. Add flair to outings, day or night.	9	
Payday	On the Go 2.0 (PBA190-2)	Small but mighty! Multiple pockets. Adjustable strap. Perfect for travel or daily errands.	6	
	Payday (PBA302)	Streamlined wallet/purse. Two sizes. Multiple pockets. Magnetic closure. Optional carrying strap.	6	
Side Hustle COURSE IS AND LES  THE PROPERTY OF	Side Hustle (PBA309)	Sling bags in two sizes. Large zippered compartment. Two easy-to-access zippered pockets. Two styles of strap.	6	
Pack At Ya 2.1		SKILL LEVEL 3 — MODERATE*		
	Back At Ya 2.1 (PBA226-2.1)	Adorable backpack-style purse with adjustable straps and plenty of pockets.	6	
Bowl Me Over 2.0	Bowl Me Over 2.0 (PBA249-2)	Classic bowler silhouette with two handle options to choose from. Makes a great small diaper bag.	6	
Got Your Back 2.1	Got Your Back 2.1 (PBA198-2.1)	Sized to carry larger items and perfect for student, busy professionals, or parents on the go.	6	
Switchback	Switchback (PBA295)	Versatile carrying options and a color-blocked design make a show-stopping satchel.	9	
Courtside		SKILL LEVEL 4 — INVOLVED*		
Out and About	Courtside (PBA303)	Backpack/duffle. Holds rackets, gear, and more. Perfect for anyone who travels or has an active lifestyle.	12	
	Out and About (PBA282)	Feature-rich backpack for children or adults. Compartments zip open for full access to interior.	9	
Patrick Street				

<sup>\*</sup>Skill levels range from 1 (quickest and easiest) to 5 (most involved), based on a mixed criteria considering techniques used, number of pieces, and general intensity of the project.

#### **ByAnnie's Project of the Month Ideas**

# Purses & Bags

**NOTES** 





**NOTES** 



**NOTES** 



**NOTES** 





**NOTES** 



**NOTES** 



**NOTES** 



**Switchback** 

**NOTES** 



Courtside

**NOTES** 



**NOTES** 

**NOTES** 







Twelve fun projects to organize your life! They are perfect for the sewing room or crafts room, but all can be used to organize other rooms of the house as well.

	Pattern Name (SKU)	About	Suggested Class Length (Hours)	Notes
Cut It Out!		SKILL LEVEL 1 — EASIEST*		
Project Bags 2.0	Cut It Out! (PBA308)	Scissors cases in two sizes. Foldover flaps close with magnets.	3	
and & Heavy	Project Bags 2.0 (PBA206-2)	Sturdy quilted bags in four sizes with see-through windows.	3	
A		SKILL LEVEL 2 — EASY*		
Running With Scissors	Hot & Heavy (PBA306)	Spacious zippered bags in two sizes. Use as a purse or to carry an iron.	8	
Take A Stand	Running With Scissors (PBA272)	Compact zippered tool case has plenty of snug pockets to keep notions secure. Companion to the Take A Stand pattern.	6	
	Take A Stand (PBA273)	Stand-up tote in two sizes carry a small iron, thread cones, baby essentials, games, and more. Companion to the Running With Scissors pattern.	6	
Catch All Caddy 2.0		SKILL LEVEL 3 — MODERATE*		
	Catch All Caddy 2.0 (PBA225-2)	Sturdy caddy with many easy-to-access pockets and dividers. Great for nursery, sewing, and more!	6	
In Control	In Control (PBA283)	Our smallest caddy. A great electronics and supplies wrangler. Perfect next to a sewing machine.	6	
Tools of the Trade	Tools of the Trade (PBA294)	Portfolio-style organizers in two sizes. Great for carrying oversized items and supplies.	9	
Two Big Totes	Two Big Totes (PBA310)	Simple-to-make totes in two spacious sizes. Multiple pockets. Zippered closure opens to fall flat against sides.	8	
Under Cover	Under Cover (PBA289)	Sewing machine covers in three sizes that may be easily customized.	6	
A place for		SKILL LEVEL 4 — INVOLVED*		
Everything 20 Ruler Wrap	A Place for Everything 2.0 (PBA207-2)	Spacious organizer with multiple pockets to store and carry tools and supplies.	9	
	Ruler Wrap (PBA270)	Organizers in two sizes hold rulers, mats, and more. Hang on a door or fold for carrying. <b>NOTE:</b> This is a large project so plan classroom space accordingly.	9	

<sup>\*</sup>Skill levels range from 1 (quickest and easiest) to 5 (most involved), based on a mixed criteria considering techniques used, number of pieces, and general intensity of the project.

## **ByAnnie's Project of the Month Ideas**

**NOTES** 



**NOTES** 



**NOTES** 

**NOTES** 



**NOTES** 



**NOTES** 



**NOTES** 



**Under Cover** 

**Cut It Out!** 

Running

With Scissors

**NOTES** 



A Place for

**Everything 2.0** 

**NOTES** 



**NOTES** 



**NOTES** 

& CARRIES
Store and car
rulers, mats,
and more and more

Choose from 1
different length
Carry with
adjustable
padded strap
Hang on door
for easy access



## ravel Handmade

Whether you're traveling across town or around the world, these projects will help you travel in comfort and style! Suitable for men, women, boys and girls, these projects will appeal to all levels of sewist. Great for gifts!

	Pattern Name (SKU)	About	Suggested Class Length (Hours)	Notes
Pocket Packers		SKILL LEVEL 1 — EASIEST*		
On the Go 2.0	Pocket Packers (PBA284)	Packing flats in four styles. Great for travel or organizing supplies for projects.	3	
		SKILL LEVEL 2 — EASY*		
Pack It in 2.0	On the Go 2.0 (PBA190-2)	Small but mighty! Multiple pockets. Adjustable strap. Perfect for travel or daily errands.	6	
Side Hustle	Pack lt ln 2.0 (PBA253-2)	Packing cubes with mesh lids. Three convenient sizes. Organize drawers and suitcases with ease.	3	
Travel Essentials 2.0	Side Hustle (PBA309)	Sling bags in two sizes. Large zippered compartment. Two easy-to-access zippered pockets. Two styles of strap.	6	
Double Zip Gear Bag 2.0	Travel Essentials 2.0 (PBA201-2)	Folding organizer with pockets that may be hung for easy access. Plus, a sleeve for hot tools!	6	
		SKILL LEVEL 3 — MODERATE*		
Get Out of Town 2.1	Double Zip Gear Bag 2.0 (PBA257-2)	Organizers in three versatile sizes are easy to open for quick access and great visibility of contents.	6	
Round Trip Duffle	Get Out of Town 2.1 (PBA227-2.1)	Our smallest duffle bag. Perfect for weekends and quick getaways.	6	
Travel Duffle	Round Trip Duffle (PBA267)	Spacious travel bag with plenty of pockets and a trolley sleeve.	6	
Two Big Totes	Travel Duffle Bag 2.1 (PBA203-2.1)	Our largest duffle bag. Functional and stylish with multiple pockets and a trolley sleeve.	6	
Ultimate Travel Bag 2.0	Two Big Totes (PBA310)	Simple-to-make totes in two spacious sizes. Multiple pockets. Zippered closure opens to fall flat against sides.	8	
Courtside	Ultimate Travel Bag 2.0 (PBA251-2)	Stylish travel bag that begs to be shown off. Roomy interior with many pockets.	9	
		SKILL LEVEL 4 — INVOLVED*		
	Courtside (PBA303)	Backpack/duffle. Holds rackets, gear, and more. Perfect for anyone who travels or has an active lifestyle.	12	

<sup>\*</sup>Skill levels range from 1 (quickest and easiest) to 5 (most involved), based on a mixed criteria considering techniques used, number of pieces, and general intensity of the project.

#### **ByAnnie's Project of the Month Ideas**

# Travel Handmade

**NOTES** 



**NOTES** 



**NOTES** 



**NOTES** 



**NOTES** 



**NOTES** 



**Pocket** 

**Packers** 

**Side Hustle** 

**NOTES** 



**NOTES** 

**NOTES** 



**NOTES** 



**NOTES** 



**NOTES** 



**Courtside** 

## Back To School

A dozen handy projects for students or busy professionals and makers of all ages!

	Pattern Name (SKU)	About	Suggested Class Length (Hours)	Notes	
Flipping Out		SKILL LEVEL 1 — EASIEST*			
ICases 2.0	Flipping Out (PBA287)	Fun zippered bags in two sizes with great gifting potential.	3		
	iCases 2.0 (PBA218-2)	Stylish clutches in four sizes. Zippered pocket on back. Perfect for electronic devices.	4		
It's A Cinch	It's A Cinch (PBA286)	Mesh cinch sacks in three sizes make laundry a breeze. Great for college students!	3		
Meshing Around	Meshing Around (PBA278)	Cinch-style sacks in three sizes that may be worn as backpacks.	3		
Grab Some		SKILL LEVEL 2 — EASY*			
Grub	Grab Some Grub 2.0 (PBA235-2)	Lunch bags in two sizes make mealtime extra fun.	6		
Zip It Up 2.0	Zip It Up 2.0 (PBA252-2)	Streamlined zippered cases. Multiple zippered pockets inside and out. Opens flat for easy access.	8		
Back At Ya 2.1	SKILL LEVEL 3 — MODERATE*				
Go v	Back At Ya 2.1 (PBA226-2.1)	An adorable backpack-style purse with adjustable straps and plenty of pockets.	6		
Out to	Got Your Back 2.1 (PBA198-2.1)	Sized to hold a binder and books and perfect for student, busy professionals, or parents on the go.	6		
Lunch 2.0	Out to Lunch 2.0 (PBA231-2)	Carry lunch (or daily needs) in these compact yet roomy bags in two sizes.	6		
Tools of an Trade	Tools of the Trade (PBA294)	Portfolio-style organizers in two sizes. Great for carrying oversized items and supplies.	9		
Courtside		SKILL LEVEL 4 — INVOLVED*			
Out and About	Courtside (PBA303)	Backpack/duffle. Holds rackets, gear, and more. Perfect for anyone who travels or has an active lifestyle.	12		
	Out and About (PBA282)	Feature-rich backpack for children or adults. Compartments zip open for full access to interior.	9		
to distribution of the page					

\*Skill levels range from 1 (quickest and easiest) to 5 (most involved), based on a mixed criteria considering techniques used, number of pieces, and general intensity of the project.

18



Meshing

Around

**NOTES** 



**NOTES** 



**NOTES** 



**NOTES** 



**NOTES** 



Tools of the Trade

**NOTES** 



**NOTES** 





**NOTES** 



**NOTES** 

**NOTES** 

**NOTES** 

A dozen ideas for projects to make for little ones — as well as for new parents and grandparents. Even if you don't have little ones in your life, remember that any of the projects can be adapted for use by kids of all ages — usually just by varying the fabrics.

		Pattern Name (SKU)	About	Suggested Class Length (Hours)	Notes
Cha	inging tion 2.0		SKILL LEVEL 2 — EASY*		
THE STATE OF THE S	fot & Heavy	Changing Station 2.0 (PBA255-2)	Clutch and fold-up, washable changing mat.	6	
Open	Wide 2.0	Hot & Heavy (PBA306)	Spacious zippered bags in two sizes. Use to carry diapers, wipes, bottles, and more.	8	
R	Soom Wieb	Open Wide 2.0 (PBA246-2)	Zippered bags in three versatile sizes. Open wide for easy access to contents.	3	
	A View	Room With A View (PBA291)	Zippered lids, vinyl windows, and sturdy construction make storage fun!	6	
Baby!	kseat sitter 2.0		SKILL LEVEL 3 — MODERATE*		
100 mm	Bowl Me Over 2.0	Backseat Babysitter 2.0 (PBA256-2)	Keep your car companions occupied, organized, and content.	6	
Ca	tch All	Bowl Me Over 2.0 (PBA249-2)	Classic bowler silhouette with two handle options to choose from. Makes a great small diaper bag.	6	
\@	Double Zip	Catch All Caddy 2.0 (PBA225-2)	Sturdy caddy with many easy-to-access pockets and dividers. Great for nursery, sewing, and more!	6	
Get	Out of	Double Zip Gear Bag 2.0 (PBA257-2)	Organizers in three versatile sizes are easy to open for quick access and great visibility of contents.	6	
Tov	n Control	Get Out of Town 2.1 (PBA227-2.1)	Our smallest duffle bag. Perfect for weekends and quick getaways.	6	
Uni	mate Bag 2.0	In Control (PBA283)	Our smallest caddy. Holds diapers, ointments, toys, books, and more.	6	
Trave		Ultimate Travel Bag 2.0 (PBA251-2)	Stylish travel bag that begs to be shown off. Roomy interior with many pockets.	9	
	Divide & Conquer		SKILL LEVEL 5 — MOST INVOLVED*		
Section of the second		Divide & Conquer (PBA276)	Suitcase-style bags in two sizes with see- through zippered compartments and multiple pockets.	9	

\*Skill levels range from 1 (quickest and easiest) to 5 (most involved), based on a mixed criteria considering techniques used, number of pieces, and general intensity of the project.

20

**NOTES** 



Hot & Heavy

**NOTES** 



**NOTES** 



**NOTES** 





**NOTES** 

**NOTES** 



**NOTES** 

**NOTES** 




**NOTES** 




**In Control** 



**NOTES** 



**NOTES** 





Projects to decorate, organize, and use at home. Designed for every room in the house, from the bedroom to the crafts room to the kitchen!

	Pattern Name (SKU)	About	Suggested Class Length (Hours)	Notes
Contain		SKILL LEVEL 1 — EASIEST*		
Cut It Out!	Contain Yourself (PBA274)	Storage bins in three sizes. Also includes instructions to make custom-sized bins.	3	
Drop Zone	Cut It Out! (PBA308)	Scissors cases in two sizes. Foldover flaps close with magnets.	3	
Handle It	Drop Zone (PBA307)	Zippered trays in three sizes. Great visibility and easy access to contents	3	
Hang In	Handle It (PBA280)	Hanging organizer in two styles. Save precious minutes on your way out the door!	3	
There Roll With It	Hang In There (PBA279)	Bedside or over-the-armrest organizer in two sizes. Features multiple fabric and mesh pockets.	3	
		SKILL LEVEL 2 — EASY*		
Room With A View	Roll With It (PBA277)	Wraps in two sizes to store exercise mats or beach towels. Great for vacation or gym.	4	
Sidekick	Room With A View (PBA291)	Zippered lids, vinyl windows, and sturdy construction make storage fun!	6	
	Sidekick (PBA300)	Multi-pocketed saddlebag organizer. Use on mobility devices, chairs, and more!	6	
Catch All Caddy 2.0		SKILL LEVEL 3 — MODERATE*		
In Control	Catch All Caddy 2.0 (PBA225-2)	Sturdy caddy with many easy-to-access pockets and dividers. Great for nursery, sewing, and more!	6	
In the Mix	In Control (PBA283)	Our smallest caddy. A great electronics and supplies wrangler.	6	
Under Cover	In the Mix (PBA293)	Keep your mixer dust-free when you choose from three sizes of covers.	6	
STATE OF THE PROPERTY OF THE P	Under Cover (PBA289)	Sewing machine covers in three sizes that may be easily customized.	6	
Personal poor				

<sup>\*</sup>Skill levels range from 1 (quickest and easiest) to 5 (most involved), based on a mixed criteria considering techniques used, number of pieces, and general intensity of the project.

## **ByAnnie's Project of the Month Ideas**

**NOTES** 



**NOTES** 



**NOTES** 





Contain

**Yourself** 

**NOTES** 



**NOTES** 



**NOTES** 



**NOTES** 





**NOTES** 



**NOTES** 





**NOTES** 



**NOTES** 



## **ByAnnie COLOR CARD**

This color card represents the full spectrum of colors available to you for our Handbag Zippers, Lightweight Mesh Fabric, and Fold-Over Elastic. Note: Printed colors are an approximation of real colors.



#### **ByAnnie Fold-Over Elastic**

We offer 14 brilliant colors of foldover elastic that perfectly match our lightweight mesh fabric and handbag zippers with corresponding names.


Colors of fold-over elastic are indicated with a ( ¤ ) symbol.



#### **ByAnnie Lightweight Mesh Fabric**

We offer 14 stunning colors of lightweight mesh fabric that perfectly match our fold-over elastic and handbag zippers of the same names.

Colors of lightweight mesh fabric are indicated with a (  $^{\mbox{\scriptsize m}}$  ) symbol.



#### **ByAnnie Handbag Zippers**

We offer 48 vibrant zipper colors in 24" single-slide and 30"double-slide.

Our Zippers by the Yard and 40" double-slide zippers are limited to 32 of those colors and are indicated below with a (\*) symbol.

Our zippers are high-quality #4.5 YKK zippers with a wide zipper tape for easier installation.









